



B SERIES

Padlocks





11B72 Actual Size



S

Κ

11B772 Actual Size

11B782 Actual Size

11B – HOW	TO ORDER
-----------	----------

11B	7	2	T	626		
Series	Core Housing	Shackle Height	Function Code	Chain Option	Special Stamp No.	Options
11B – brass ¼″ diameter	7 – 7 pin housing accepts all BEST® cores	Steel $2 - \frac{3}{4}''$ $22 - 1 \frac{1}{2}''$ 72 - 2'' 82 - 4'' Brass $0 - \frac{3}{4}''$ $20 - 1 \frac{1}{2}''$ 70 - 2'' 80 - 4''	T – key retained L – non-key retained	M – case drilled for clevis only M1* – bronze chain (available for brass padlocks only) M5* – galvanized steel chain	Blank – BEST® logo PS1010 – safety first Specify padlock stamp number or describe stamp. Price for special stamps on request.	F3 – frangible shackle (11B720 only) 606 – satin brass ZZ – double lockout
				(page 8)	(page 8)	(page 8)



21B SERIES

Specifications

Case – Machined from solid extruded brass. Standard finish is 626 satin chromium plated. Width - 1 25/32"

Length - 2 1/16"

Thickness - 13/16"

Shackle - The shackle locks at both heel and toe. The length of shackle opening is measured from top of case to inside of shackle when padlock is locked.

Material - Stainless steel

Diameter - 5/16"

Width of opening $-\frac{1}{3}$ "

ASTM F883 – Meets Grade 4 with stainless steel shackle.

ASTM F883 – Meets Grade 6 for shackle cutting force with XSPL shackle option.

ASTM F883 – Meets Grade 6 for option E. (Corrosion resistance).







21B72 Actual Size

21B722 Actual Size



21B772 Actual Size



Δ″

21B782 Actual Size

21B – HOW TO ORDER 21B 2 Т 7 Series Core Shackle Function Chain Special Options Code Stamp No. Housing Height Option Steel $\boldsymbol{\mathsf{M}}-\mathsf{case}\ \mathsf{drilled}\ \mathsf{for}$ Blank -BEST® logo 606 – satin brass 21B - brass **7** – 7 pin T – key ⁵/16″ dia. **2**-3/4" housing retained PS1010 -safety first SH - shrouded with cut clevis only 21 - 1" w/shroud M1 - bronze chain accepts L-non-key resistant shackle all BEST® **22** - 1 ½" M5 – galvanize Specify padlock WC - weather cover retained **72** – 2" cores steel chain with stamp number or XSPL - cut resistant shackle **82** – 4" describe stamp. grey polycoating Brass **0** - 3/4" Price for special **20** - 1 ½" stamps on request. **70** – 2" **80** – 4" (page 8) (page 8) (page 6–9)



4

41B SERIES



41B72 Actual Size

41B722 Actual Size

S

Κ

41B772 Actual Size

41B782 Actual Size

41B	7	2	Т			
Series	Core Housing	Shackle Height	Function Code	Chain Option	Special Stamp No.	Options
41B – brass ¾″ diameter	7 – 7 pin housing all BEST® cores	Steel $2 - \frac{3}{4}''$ $22 - 1 \frac{1}{2}''$ 72 - 2'' 82 - 4'' Brass $0 - \frac{3}{4}''$ $20 - 1 \frac{1}{2}''$ 70 - 2'' 80 - 4''	T – key retained L – non-key retained	 M – case drilled for chain M1 – bronze chain M5 – galvanize steel chain with gray polycoating 	Blank – BEST® logo Specify padlock stamp number or describe stamp. Price for special stamps on request.	606 – satin brass S – car seal slot WC – weather cover XSPL – cut resistant shackle
				(page 8)	(page 8)	(page 6–9)

41B HOW TO ORDER

BEST



ACCESSORIES AND OPTIONS

S– Car Seal Option

Available in all 41B padlocks. Case is slotted below the core to accommodate most popular car seal bands. When in place, car seal band insures tampered with. Seals are available direct from car seal manufacturers. A special long blade key is required for 7-pin systems. When ordering simply add "S" to the option column of the 41B nomenclature.



41B car seal feature

WC– Weather Cover Option

Available in 21B/22B and 41B42B padlocks. The padlock weather covers are molded durable PVC that won't chip or corrode and resists acids, oils and abrasion. When ordering add "WC" to option column of the padlock nomenclature.



21B & 41B weather option

ZZ– Double Lockout/Safety First Option

Available in 11B only, the double lockout safety padlock provides additional safety for maintenance crews making repairs in widely separated areas. The shackles of 11B padlocks are passed through holes in the extended skirt at the base of this lock. As long as either 11B padlock remains in place, the lock-out safety padlock cannot be unlocked. Elliptical solid brass case is $1 \frac{1}{2}$ wide and is stamped with words "Safety First" on one side. Holes at base of case will accommodate 11B shackles only. Minimum shackle opening should be $1 \frac{1}{4}$ ". A long blade key is required for 7-pin systems. Dust cover cannot be used with double lockout.



11B double lockout option



ACCESSORIES AND OPTIONS

21BSH- SHROUD OPTION

Features & Benefits

- Cast stainless steel shroud with black powder-coated finish
- Through hardened shackle for cut resistance
- Utilized same internal components and body as standard 21B padlock
- Accepts all BEST[®] cores, with Standard, Premium, Peaks[™] keying system
- Meets ASTM F883 Grade 4; meets Grade 6 for cut resistance
- Available in either key retained or non-key retained



21B with Stainless Steel Shroud

21B SHROUD – HOW TO ORDER

21B	7	21	Т			
Shackle Diameter	Core	Shackle Housing	Function Code	Chain Option	Special Stamp No.	Options
21B – ⁵ / ₁₆ " dia.	7 – 7 pin housing all BEST® cores	21 – 1" shackle opening	T – key retained L – non-key retained	N/A for shroud option	N/A for shroud option	SH – shroud with cut resistant shackle (21B only)

21JB- CABLE PADLOCK

Specifications

Case – Machined from extruded brass. Standard finish 626 satin chromium plated.

- Width 1 ²⁵/₃₂"
- Length 2 ¹/₁₆"
- Thickness 27/32"

Shackle Cable:


Diameter 1/8" stainless steel. Length variable. 18" standard unless specified other length. **Cable jacket:**

A tough plastic coating protects vulnerable surfaces. Measure cable length from top of case to top of case.

21JB – HOW TO ORDER

21B	7	21	
Series Housing	Core Length	Cable	Options
21JB – cable padlock	7 – 7 pin housing all BEST® cores	18 – 18" 24 – 24" 36 – 36" 42 – 42" 54 – 54"	606 — clear coated satin brass

21JB SERIES





7

ACCESSORIES AND OPTIONS

Special Stamped Padlocks

ACCESSORIES AND OPTIONS

Upon special request, and at no charge other than the initial cost of the die, Stanley/BEST padlocks may be die-stamped with the customer's identification as specified. If stamp has been previously ordered, specify stamp number. (Brass padlocks only.)



Samples of Padlock Stamping


F3– Option Frangible Shackle

Available in 11B series only. The frangible shackle padlock is designed for fire and safety equipment, cabinets, etc. where casual entry needs to be prevented. During emergency, the shackle may be snapped by a hard blow or strong, steady pressure permitting entry without use of a key. (Check lock regulations). A brass $1 \frac{1}{2}$ – number 20 size shackle is made frangible through use of special break point. Broken shackles are easily replaced in the field and may be ordered separately. A complete frangible shackle kit (including three frangible shackles, three shackle springs and one padlock disassembly tool) may be ordered with each padlock order. **To order kit specify: 11BFK**



M-Option Chains

Chains may be supplied with padlock. When ordering clevis and chains, add M1 or M5 to padlock nomenclature. Standard chain length is 9", special length chains available upon request.



Bronze Chain

M5 – 9″ Galvanized Steel Chain with Gray Plastic Polycoat Cover





OSHA requires that a Lockout/Tagout system be placed upon energy control devices to ensure that machines and equipment are isolated from all energy sources before employees perform service or maintenance activities. This is particularly necessary where the unexpected energization, start-up, or release of stored energy could cause injury or equipment damage. Stanley Security Solutions' Lockout/Tagout system includes six durable PVC vinyl coated BEST padlocks with Lockout/Tagout devices (11B/12B, 21B/22B, 41B/42B).

The OSHA vinyl coated padlocks will not chip or corrode. They also resist acids, oils or abrasions. Available is an OSHA accepted 6-padlock red polyresin coated aluminum lockout (BD655), and easy-to-read energy source identification tags. In addition to names of the workers, our tags can provide pertinent information, i.e. where the worker can be located. Details of OSHA Lockout/ Tagout standard can be found in the code of Federal Regulations for labor at Title 29 part 1910.147, the control of hazardous energy Lockout/Tagout.


LOCKOUT / TAGOUT




Lockout/Tagout Padlocks



Lockouts BD655



Front Identification Tag BD657 (includes one tie per tag) Tagout Tag BD658 (includes one tie per tag)



Back Identification Tag

LOCKOUT/TAGOUT PADLOCKS – HOW TO ORDER

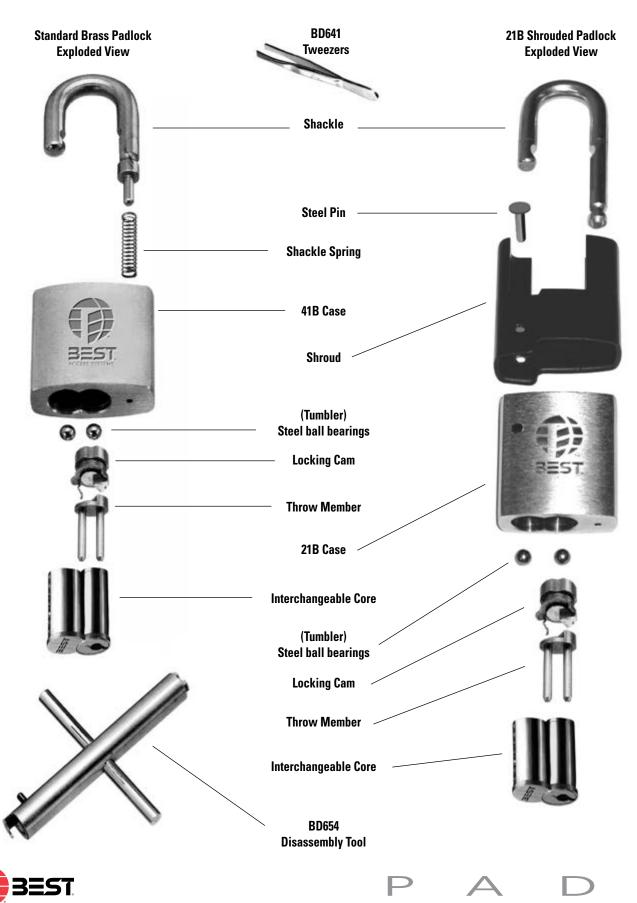
11B	7	2	Т			0/ORA
Padlock Series	Core Housing	Shackle Height	Function Code	Chain	Special Stamp No.	Options
	7 – 7 pin housing all BEST® cores		specific order pr specifications, s	O/RED – Red O/YEL – Yellow O/BLU – Blue O/BLA – Black O/ORA – Orange O/GRE – Green		



PADLOCK REPAIR AND PARTS

11B - 21B - 41B Series

With the simplest of tools, proper replacement parts and minimal training, all Stanley/Best padlocks can be used for the duration of any installation. Listed below are the parts and tools required for the various series of padlocks. Contact your local Stanley Security Solutions office for special instruction and information about factory seminars for padlock repair. Stanley/Best padlocks can be repaired and worn parts replaced, virtually eliminating padlock replacement costs.



10